LPMS-IG1W

9-AxisIMU(Inertial Measurement Unit)/AHRS(Pose Measurement)

Wi-Fi communication support

The 9-axis IMU sensor LPMS-IG1W detects orientations and acceleration and measures them with high precision. It is possible to communicate with host systems such as PCs and smartphones via Wi-Fi connection. The compact size, high accuracy, waterproof case (IP67), and powerful CPU inside the sensor process data from the gyroscope, accelerometer, and magnetometer, and provide low-drift, high-precision results in real time. It is suitable for industrial environments where highly accurate, low-latency measurements are required.



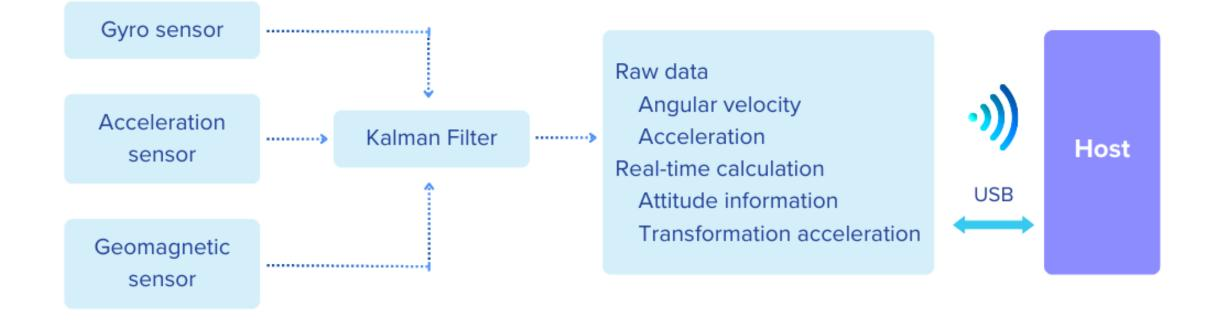
Key Features

- MEMS 9-axis IMU with sensor fusion function Equipped with low-noise/low-drift (4°C/1h)
 accelerometer
- Equipped with two types of gyro, enabling measurement over a wide range (400 to 2000°/s)
- Pose/linear acceleration calculated in real time inside sensor
- Wi-Fi connection supported Waterproof (IP67) and shock-resistant up to 10,000G. Suitable for industrial environments.

Application

- Remote-controlled robots, robot arms, etc.
- IoT applications such as abnormal vibration detection
- VR/AR tracking systems
- AGV navigation systems

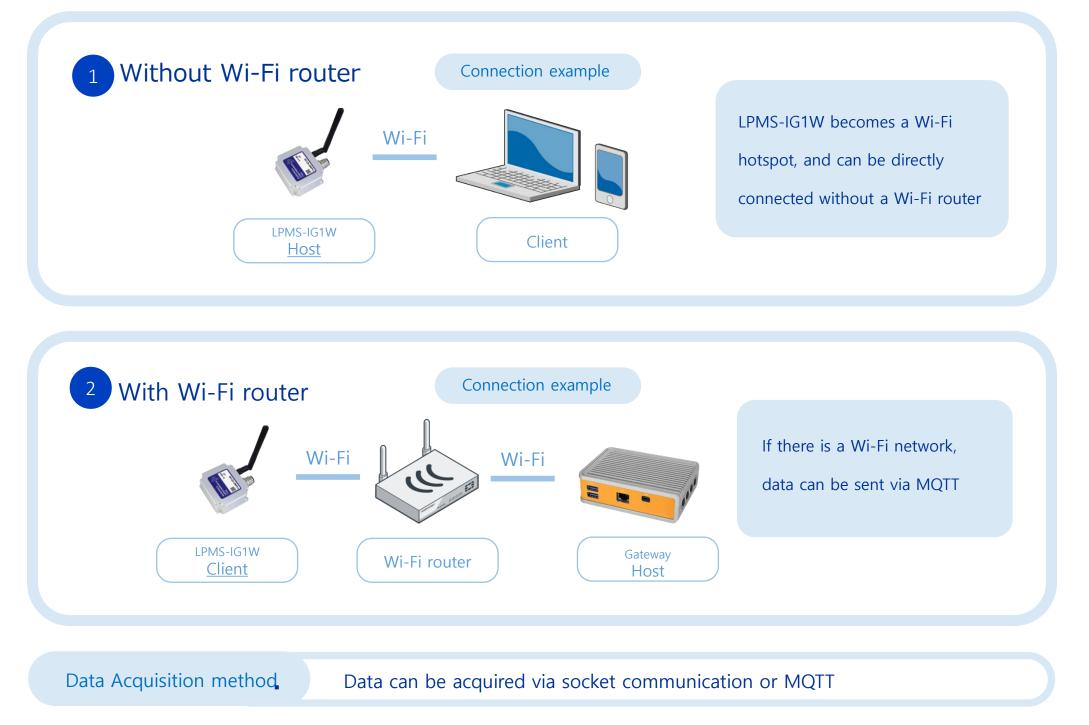




LP-RESEARCH Inc. #201 Re-Flat, 3-10-4, Motoazabu, Minato-ku, Tokyo, 106-0046

Email: sales@lp-research.com Web: https://www.lp-research.com





Check sensor data and change settings remotely.

The LPMS-IG1W can host web pages

This product can host web pages on its own
Devices on the same network as this product or via a web browser can access it

Example of how it will look in the browser (the screen is still under development)

LPMS-WD1				LPMSWD_5E	8FBC 🤅 🗎 🗸
SECTION	Dashboard				Home > Dashboard
🔓 Dashboard	-				
₩ Settings	😂 Settings	Auto Refresh 🔵 යි ピ	🛜 Wifi Status	tus	GĽ
奈 Wifi Manager	FIELD	VALUE	FIELD	VALUE	
교 Live Plot	Firmware Version	20240820_1.2.5-ATOM	SSID	LP	

Remote data confirmation, modification, and operation

- Measurement data from this product can be confirmed in real-time graphs from the hosted web page
- The connection status and temperature of this product can also be confirmed
- Various settings such as the type of data to be acquired and measurement frequency can be changed remotely
- Sensor commands such as the calibration initialization command can also be executed


Image: Strate Settings Image: Strate Settings	Status p 102.168.1.2 (0) Status p 102.168.1.2 (0) Hingut Data Streaming Streaming Mode Mqtt sever MQTT Status Connected Privo 29.3224 162.54 6MT+0000 (Japan Standard Time) Util 12 Pirmwer: 20204020_12.5.400M + 20204 LPReservice Uter Gule Util 12 Pirmwer: 20204020_12.5.400M + 20204 LPReservice Uter Gule Util 12 Pirmwer: 20204020_12.5.400M + 20204 LPReservice Uter Gule Util 12 Pirmwer: 20204020_12.5.400M + 20204 LPReservice Uter Gule Util 12 Pirmwer: 20204020_12.5.400M + 20204 LPReservice Uter Gule Util 12 Pirmwer: 20204020_12.5.400M + 20204 LPReservice Uter Gule Util 12 Pirmwer: 20204020_12.5.400M + 20204 LPReservice Uter Gule Util 12 Pirmwer: 20204020_12.5.400M + 20204 LPReservice Uter Gule Util 12 Pirmwer: 20204020_12.5.400M + 20204 LPReservice Uter Gule Util 12 Pirmwer: 20204020_12.5.400M + 20204 LPReservice Uter Gule Util 2 Pirmwer: 20204020_12.5.400M + 20204 LPReservice Uter Gule Util 2 Pirmwer: 20204020_12.5.400M + 20204 LPReservice Uter Gule Util 2 Pirmwer: 20204020_12.5.400M + 20204 LPReservice Uter Gule Uter Gule Uter Gule Uter Gule <	lot	The sector as a				
<pre>kit vi is is is is it is it is it is is it is it is it is it is it is it is is it is it</pre>	<pre>kit y is it i</pre>						
<pre>viewpreadure view view view view view view view vie</pre>	<pre>Interpretations Link v v v v v v v v v v v v v v v v v v v</pre>						
Data Frequency 100Hz Data Streaming Streaming Mode Mqt server MyTT Server 192.18.8.12.6 MQTT Server 292.002.12.5.4TOH 9.2024 LP.Research rec Ut:113 Firmware: 20240820_1.12.5.4TOH 9.2024 Firmware: 20240820_1.12.5.4TOH 9.2024 Firmware: 20240820_1.12	Data Frequency 100Hz Data Streaming Streaming Mode Mqt server MqTT Server 1921.88.12.6 MqTT Setus Connected In Nov 39 2024 IS-25.54 GMT-0900 (Japan Standard Time) Uter Guide Utill3 Firmware: 20240820_112.5-470H @ 2024 UP-Research inc. QTT Live Plot 1.21 Hz 0 0 0 1.21 Hz 0 0 0 0 0 0 0 0 0 0 0 0 0						
Data Streaming <u>Mett server</u> MQd <u>Mett server</u> MQTT Server <u>192.168.126</u> WQTT Status <u>Connected</u> <i>IV Nov 29 2024 16:25:34 GMT-0900 Lappan Standard Time)</i> User Guide Ut:11.2 Firmware: 20240820_1.12.5.470M @ 2024 UP.Research Inc. QTT Live Plot L121 Hz 0 0 UT Live Plot L121 Hz 0 0 UT Live Plot L121 Hz 0 0 0 0 0 0 0 0 0 0 0 0 0	Data Streaming Mode Mott server MQTT Server 192.188.126 MQTT Seture Plot Uter Guide Uter 112 Firmware: 20240829_12.5.470M + 0.004 UP Research Inc. QTT Live Plot 121 Hz 0 0 0 0 0 0 0 0 0 0 0 0 0				Fri Nov 29 2024 16:2	4:16 GMT+0900 (Japan Standard Time)	
Mode Mqtt server MQTT Status Connected Pri Nov 29 2024 16 25 34 GMT-0000 (Japan Sandard Time) Ut:11.2 Firmware: 20240602,12.5.470H @ 2024 LP Research Inc. QTT Live Plot Image: Chart Settings UP Image: Chart Settings Options Chart Settings	Mode Mgtt server MgTT Status Connected Pri-Nov 35 2024 IE-SENG MT-0000 [Japan Sandard Time] Ut:112 Pinnware: 20240820_12.5.470M 0 2024 IE-Pisearchinc. QTT Live Plot Image: Connected of the point of the						
MQTT Server 192.168.1.26 MQTT Status Connected Fri Nev 29 2024 (25.54 GMT+0900 Laptan Standard Time) Uts Guide Ut:112 Firmware: 20240520,1.2.5.4TOM + 9.2024 (JP.Research to: QTT Live Plot 1.21 Hz 0 0 0 0 0 0 0 0 0 0 0 0 0	MQTT Settings MQTT Settings Options						
MQTT Status Connected Fri Nov 29 2024 LE2534 GMT-0000 (Japan Standard Time) UE:112 Firmware: 20240800_12.5.470M @ 2024 LP Research to QTT Live Plot L21 Hz 0 0 0 0 0 0 0 0 0 0 0 0 0	MQTT Settings Options						
Trikov 29 2024 1625254 GMT-0000 Lappan Standard Time) User Guide ULLLS Firmware: 20240602_12.5.470M + 2024 LP.Research to: QTT Live Plot 1.21 Hz 000 000 000 000 000 000 000 0	Tribury 29 2024 16 25.24 GMT-0000 (Japan Standard Time) User Guide UL 11.1 Firmware: 20240802,1.2.5.470M + 2024 LP Research to QTT Live Plot L1 L1 L1 L1 L1 L1 L1 L1 L1 L1						
Uter Guide UT Live Plot UT L	User Guide UI:112 Firmware: 2024020_1.2.5.470M @ 2024 LP Research Inc. QTT Live Plot 1.21 Hz 1.21 Hz 1.21 Hz 1.21 Hz 1.21 Hz 1.21 Hz 1.21 Hz 1.21 Hz 1.21 Hz 1.21 Hz 1.25 Arton & 2024 LP Research Inc. II C		MQTT Status	Connected			
QTT Live Plot	QTT Live Plot 1.21 Hz		Fri Nov 29 2024 16:25:34 GM	IT+0900 (Japan Standard Time)			
QTT Live Plot	QTT Live Plot 1.21 Hz						
1.21 Hz	1.21 Hz T T T T T T T T T T T T T		User Guide		UI: 1.1.2 Fit	mware: 20240820_1.2.5-ATOM © 2024 LP-Reset	arch Inc.
L21 Hz X Y Y Z Debug de d7 de de do d1 d2 d3 d4 d6 NQTT Settings Options	L21 Hz X Y Y Z Debug de d7 de de do d1 d2 d3 d4 d6 NQTT Settings Options						
MQTT Settings Chart Settings ettings Options	MQTT Settings Chart Settings ettings Options	.010				x	*
-		01.21 Hz	ag-archelseMapper agree ine Harlan .47 :48	ayhtindonyahyhyhyhyhyhyhyhyhyhyhyhyhyhyhyhyhyhyh	-151 -152		
utozoom Y Axis -0.03 ~ 0.01	utozoom Y Axis 🗌 -0.03 ~ 0.01	2010 - 2005 - 2005 - 2005 - 2010					
utozoom Y Axis 0.01	utozoom Y Axis0.01	1010 1005 1005 1005 1005 1005 1005 1005	Chart Settings				
		MQTT Settings	Chart Settings Options				

LP-RESEARCH Inc.#201 Re-Flat, 3-10-4, Motoazabu, Minato-ku, Tokyo, 106-0046

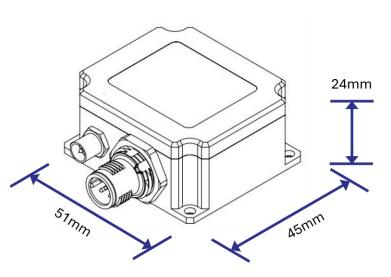
Email: sales@lp-research.com Web: https://www.lp-research.com

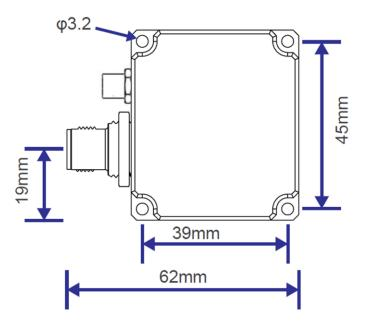
Sensor Specifications

Part number	LPMS-IG1W
Interface	Wi-Fi + USB
Weight	115g
Size	51×45×24mm
Static orientation stability	#1: 4 °/hour, #2: 6 °/hour
Orientation range	360° about all axes
Resolution	< 0.01°
Accuracy	< 0. 3° (static), < 1° RMS (dynamic)
Accelerometer	3-axis, ±20 / ±40 / ±80 / ±160 m/s2, 16 bits
Gyroscope (2 types installed)	Gyro #1: 3-axis, ± 400 dps, 24 bit; Gyro #2: 3-axis, ± 1000 / ± 2000 dps, 16 bit
Magnetometer	3-axis, ± 4 / ± 8 / ± 12 / ± 16 gauss, 16 bits
Gyro-noise density	#1: 0.002 dps/√Hz, #2: 0.004 dps/√Hz
Data output format	Raw data / Euler angle /Quaternion
Data output rate	5 ~ 500 Hz
*Power consumption	0.85W (0.07A@12V)
Power supply	5 V ~ 36 V DC
Temperature range	-20 ~ +80°C
Connector	M12 connector
Case material	Aluminum, waterproof (IP67)
Wi-Fi information	Maximum transmission distance: 10 ~ 30m (×1), Wi-Fi frequency band: 2.4GHz, Communication protocol: TCP/IP I MQTT, Wi-Fi output frequency: MQTT 5 ~ 200Hz, Socket 5~500Hz
Software	Windows C++ library, Java library for Android, LPMS Control (Data analysis software), Open Motion Analysis Toolkit (OpenMAT) for Windows



External dimensions





*1: The communication range may change depending on the usage environment.

* Performance parameters are measured at +25°C. Other temperatures may result in varying reference values. *Please refer to the product manual for more detailed specifications.

LPMS-IG1W High-precision gyroscope (#1) Allan variance graph

10⁻² Х y Allan variance (°/s) Z 10⁻³ 10^{-4} 10⁰ 10² 10³ 10⁴ 10⁻¹ 10⁵ 10¹ 10⁻² Time (s)

<u>Package</u>

- LPMS-IG1W sensor × 1 •
- Antenna× 1
- Instruction Manual × 1
- Cable (included USB connector) ٠ × 1
- Warranty (1 year)

LP-RESEARCH Inc. #201 Re-Flat, 3-10-4, Motoazabu, Minato-ku, Tokyo, 106-0046

Email: sales@lp-research.com Web: https://www.lp-research.com